

- 4 FXS + 1 FXO (TC3848-1); or 5 FXO (TC3848-2)
- Extreme Temp (-40°C to +80°C)
   Optional
- Audio Codes Standards G.711 ALAW/ULAW G.726-32 T.38 Fax
- Internal Address Book
- Compatible with SIP
- Manage via Web, SNMP or Telnet
- Remote Firmware Upgrade
- Meets or Exceeds IEC 61850-3, IEEE 1613, & NEMA TS-2, Standards
- Member of the JumboSwitch® Product Family



TC3848-1/2 with Various JumboSwitch Cages and Chassis

**VolP+**, TC3848-1/2 is a complete telephony solution that merges the simplicity of Ethernet with the call processing features of PABXs into one compact interface card. With no central hub required, the TC3848-1/2 utilizes cutting edge VolP technology to become a self-contained phone system/product.

Designed to withstand the harshest environments, the TC3848-1/2 is the industry's first VoIP Virtual-PBX. It is the ideal solution to bring phone service into harsh environments where industrial grade equipment is a must. By simply connecting the TC3848-1/2 to your existing LAN, it is the easiest and most flexible way to connect the Telco world with the IP world.

The TC3848-1/2, like all JumboSwitch product family interface cards, meets or exceeds pertinent industry standards including IEC 61850-3, IEEE 1613 for networking devices and NEMA TS-2 for traffic control environments. Please refer to the chart on page 4 for details on specific tests.

# **Applications**

**VolP+** is ideal for creating phone solutions for private LANs in harsh environments. Seamlessly integrate reliable phone service and comprehensive call processing features without having to use PBXs.

It is the first industrial grade VoIP Virtual PBX product in the industry.

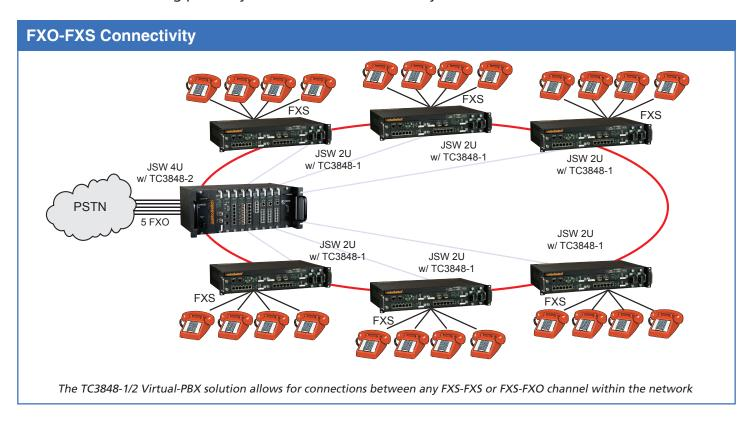
<sup>\*</sup>VoiP+\* is a function of JumboSwitch Family; A voice over IP product answers to higher standards, it's not just a gateway, but a complete PABX by itself.





# **VolP+** Introduction

The TC3848-1/2 features all essential PABX call processing features including 3-Way Conferencing, Call Forwarding, Music on Hold, Call Transfer, Call Waiting, Hot Line, Group Hunting, Volume Control, Mute, Caller ID and more. Compatible with analog phones, the TC3848-1/2 utilizes IEEE 802.1p/Q QoS prioritization to guarantee consistent, toll quality voice, regardless of network traffic. It is straight forward to setup, so it works with existing phone systems. No need to re-train your users.



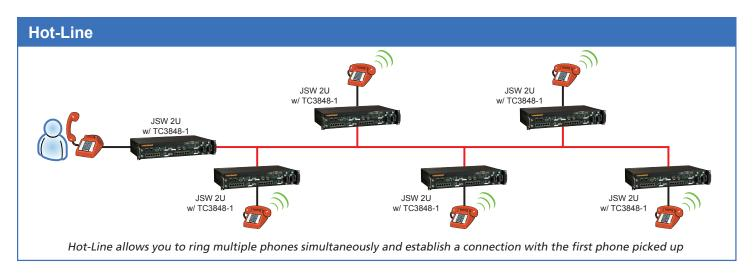
- Auto-Attendant Transfer callers to the desired extension without the need of a receptionist
- Caller ID 2 lines of identification displaying the name and number of the caller
- Hot Line Create an instant phone connection by simply picking up your phone to ring a remote phone
- Group Hunting Distribute phone calls to multiple locations anywhere within your VoIP network
- 3-Way Conferencing 3 parties can connect at the same time in a conference call
- Call Processing Comprehensive features to assist callers, such as Call Forwarding, Music on Hold, Transfer, Fax, etc.
- Temperature & Power Monitoring Monitor the live temperature and power usage of each card to ensure operation

<sup>\*</sup> Phone connectors are RJ-11F, and the 10/100M Ethernet connector is RJ-45F. It is available with two temperature options: -20°C to 70°C or -40°C to 80°C. The TC3848-1/2 is a member of the JumboSwitch family, can fit into any available JumboSwitch housing options including 2S Standalone chassis and 1U/2U/4U card cages. Power redundancy is standard.

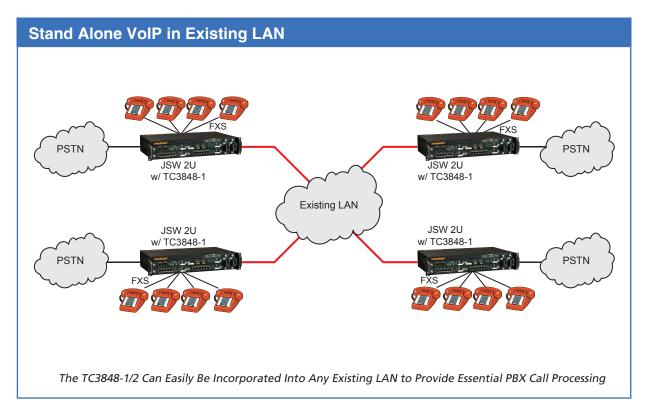


# **Features**

Management is simple and comprehensive. Accessible via a web browser, Telnet, or SNMP. Password protection prevents unauthorized phone service use. Diagnostic LEDs include power, Ethernet status, as well as Ring and Hook status.



The TC3848-1/2 has a built-in address book that allows it to operate as a fully functioning and independent telephony system for up to 100 phone numbers, without the need of an additional SIP server or Call Manager. It also supports SIP protocols with an external SIP server. With its straightforward FXS and FXO port connectivity, it is possible to gracefully extend PSTN service from a single node to several remote locations. This eliminates the need for excessive PSTN lines and even the PBX itself!



# **Environmental & EMI Compliance**

The JumboSwitch product family meets all pertinent industry-specific standards for environmental, performance and security requirements including IEC 61850-3, IEEE 1613, NEMA TS-2 and NERC CIP. Furthermore, future JumboSwitch family products will continue to be compliant with both existing and emerging industry standards and requirements, including developing Ethernet standards. Please refer to the charts below for specific standards compliance information.

			TC Communications - JumboSwitch Type Test and Levels		
	Tests	Industrial Standards	Power Supply Unit (PSU)	RJ-45 & Signal	
dity	Low Temperature Use	IEC 61850-3, IEEE 1613, NEMA TS-2	IEC 60068-2-1; Ae; -40°C; 16 hour		
Temperature/Humidity	Low Temperature Storage	IEC 61850-3, IEEE 1613, NEMA TS-2	IEC 00008-2-1, AE, -40 C, 10 Hour		
	High Temperature Use	IEC 61850-3, IEEE 1613, NEMA TS-2	IEC 60068-2-2; Be; +80°C; 16 hour		
perat	High Temperature Storage	IEC 61850-3, IEEE 1613, NEMA TS-2	IEC 60068-2-2; Bd; +85°C; 16 hour		
Tem	Damp Heat	IEC 61850-3, IEEE 1613, NEMA TS-2	IEC 60068-2-30; Db; +55°C; 95%; 96 hours		
anical	Vibration	Vibration IEC 61850-3, IEEE 1613, NEMA TS-2 IEC 60068-2-6; Fc; 3 - 150 Hz; 7.5 m		mm; 2 g; 10 sweeps per axis	
Mechanical	Shock	IEC 61850-3, IEEE 1613, NEMA TS-2	IEC 60068-2-27;	Ea; 30g; 11ms	
	Electrostatic Discharge Immunity	IEEE 1613	IEC 61000-4-2; 8kV contact; 15 kV air		
iŧy	Radiated RF Immunity	IEC 61850-3, IEEE 1613	IEC 61000-4-3; 80 MHz - 1000 MHz; 20 V/m; AM 80% 1 kHz		
patibi	EFT/Burst Immunity	IEC 61850-3, IEEE 1613	IEC 61000-4-4; 4 kV CM	IEC 61000-4-4; 4 kV CM	
Com	Surge Immunity	IEC 61850-3	IEC 61000-4-5; 4 kV LG; 2 kV LL	IEC 61000-4-5; 4 kV LG; 2 kV LL	
Electromagnetic Compatibility	Conducted RF immunity	IEC 61850-3	IEC 61000-4-6; 150 kHz - 80 MHz; 10 V; AM 80% 1 kHz	IEC 61000-4-6; 150 kHz - 80 MHz; 10 V; AM 80% 1 kHz	
troma	Magnetic Field Immunity	IEC 61850-3	IEC 61000-4-8; 50 Hz; 100 A/m cont.; 1000 A/m 1 s		
Elec	Damped Oscillatory Magnetic Field Immunity	IEC 61850-3	IEC 61000-4-10; 100 kHz; 30 A/m		
	Damped Oscillatory Magnetic Field Immunity	IEC 61850-3	IEC 61000-4-10; 1	); 1 MHz; 30 A/m	
દ	AC Voltage Dips	IEC 61850-3	IEC 61000-4-11; 30% & 100%, 0.5s	NA	
ıriatio	DC Voltage Dips	IEC 61850-3	IEC 61000-4-29; 40% & 70%, 0.1s	NA	
su) va	Damped Oscillatory Wave	IEC 61850-3	IEC 61000-4-12; 2.5 kV CM, 1.0 kV DM @1MHz	IEC 61000-4-12; 2.5 kV CM, 1.0 kV DM @ 1MHz	
Init (P	Conducted PF CM Voltage	IEC 61850-3	IEC 61000-4-16; 50 Hz; 30 V cont.; 300 V 1s	IEC 61000-4-16; 50 Hz; 30 V cont.; 300 V 1s	
pply L	Conducted Emission	IEC 61850-3	CE/FCC/CISPR22 class A	CE/FCC/CISPR22 class A	
Power Supply Unit (PSU) Variations	Conducted emission	IEC 61850-3	CE/FCC/CISPR22 class A	CE/FCC/CISPR22 class A	
Pow	Radiated emission	IEC 61850-3	CE/FCC/CISPR22 class A		
ctric	Dielectric 50 Hz Test	IEEE 1613	IEC 60255-5; 2 kV	IEC 60255-5; 0.5 kV	
Dielectric	Impulse Voltage Test	IEEE 1613	IEC60255-5; 5 kV	IEC 60255-5; 5 kV	





### **Audio Codec**

- G.711 ALAW/ULAW
- G.726-32
- T.38

### **Features**

- 16 ms Echo Cancellation
- Password Protection
- QoS Prioritization


## **VoIP Card Options**

- 4 FXS + 1 FXO
- 5 FXO

### **Call Processing**

Virtual PBX Built-In

- Auto Attendant
- 3-Way Conferencing
- Group Hunting



# **User-Friendly**

Simple to Manage Using Any Web Browser

### **Visual Diagnostics**

LED Diagnostics

- Power
- Management

### **Ethernet**

10/100M Auto-Negotiation

# **Phone / Line Status**

- Ring
- Hook

# **Industrial Hardened**

- Operating Temperature -20°C to 70°C -40°C to 80°C (Optional)
- · Optional Conformal Coating
- Meets or Exceeds IEC 61850-3, IEEE 1613, NEMA TS-2

#### **Interfaces**

TC3848-1	4 FXS + 1	FXO
TC3848-2	5	FXO

### Media Processing

Voice Codec	G.711	ALAW
	G.711	ULAW
G.7	726-32, T	.38 Fax
	G.729 O <sub>l</sub>	otional
Silence Suppression	VA[	o, cng
Adaptive Jitter Buffer	30	0 msec

#### **Packetization**

RTP/RTCP	.RFC 3350,	3551, 2198
DTMF Relay		RFC 2833

### **Protocols**

VoIP Signaling Protocols
SIP - RFC 3261, 3262, 3263, 3264, 2327
Ethernet Protocols
HTTP, IPv4, TCP, UDP, ICMP, ARP, DNS, IEEE 802.1p/Q, QoS, IEEE 803/3u/3x

### **SLIC Characteristics**

Maximum Ringer Load (REN) 5
Short/Long Haul
Ringer Voltage 65Vrms
Distance 18,000 feet

# **Regulatory Approval**

CE, FCC Part 15, CISPR (EN55022) CLASS A, IEC 61850-3, IEEE 1613, NEMA TS-2

#### **LEDs**

System Status	PWR A, PWR B
SRV, Vcc, ALN	M, DHCP, BP, MGM
Phone	Ring, Hook
Ethernet	Link, Duplex
-	

### **Power**

OWCI	
Standard	12VDC
Optional	24, -48VDC
90-260	VAC, 50/60Hz
Power consumption	<10W

## **Operating Temperature**

High Temp	20°C to 70°C
Extreme Temp	40°C to 80°C

# Storage

Temperature	40°C to 90°C
Humidity	95% non-condensing

### Physical (rack mount card)

•	•
Height	(3.15 cm) 1.24"
Width	(17.78 cm) 7.0"
Depth	(22.86 cm) 9.0"
Weight	(0.3 kg) 0.75 lbs





SAIGLOBAL ISO 9001 Quality

TC Communications, Inc. 17881 Cartwright Road Irvine, CA 92614 U.S.A. Factory Tel: (949) 852-1972 Fax: (949) 852-1948

Sales Office U.S.A. Domestic International (949) 852-1973

Web Site: tccomm.com E-mail: sales@tccomm.com

Note: Information contained in this data sheet is subject to change without prior notice.





DTS-38480-01-05 Date 041318